WHITEPAPER

 \odot

 \odot

Bitdefender

 \odot

Security

.O.• 2.49 A New TrickBot Module \odot Bruteforces RDP Connections, Targets Select **Telecommunication** Services in US and Hong Kong.

99.83 \odot

 (\bullet)

Contents

Executive Summary	3
Key Findings	3
rdpScanDII:	3
TrickBot:	3
Teaching and Old Dog New Tricks	3
New module: rdpScanDll	4
Check Mode	4
TryBute Mode	4
Brute Mode	4
Modules overview	6 +
C&C servers	8
Victims	9
Indicators of Compromise	.10
Why Bitdefender	.16
Proudly Serving Our Customers	16
Trusted Security Authority	16
Dedicated To Our +20.000 Worldwide Partners	16

 \times

Authors:

Radu Tudorica - Security Researcher, Cyber Threat Intelligence Lab **Co-authors:**

Alexandru Maximciuc - Team Leder, Cyber Threat Intelligence Lab Cristina Vatamanu - Senior Team Leader, Cyber Threat Intelligence Lab

+

+

+

+

+

+

B

Executive Summary

Bitdefender researchers have discovered a new TrickBot module (rdpScanDII) built for RDP bruteforcing operations on select targets. The new module was discovered on January 30 and, based on the IP addresses it targets, victims seem to be USand Hong Kong-based, predominantly in the telecom industry.

Our researchers have kept a close eye on TrickBot. On January 30, 2020, our monitoring systems reported the delivery of a new module, performing bruteforce operations on a list of targets defined and sent by the attackers.

Key Findings

rdpScanDII:

- New module that bruteforces RDP for a specific list of victims
- Still in development, as the module features a broken attack mode

Connections, Targets Select Telecommunication Services in US and Hong Kong

 Targets mostly in telecom, education, and financial services in the United States and Hong Kong

TrickBot:

- Lateral movement modules receive the most updates
- Dynamic C&C infrastructure, mostly based in Russia.
- Over 100 new C&C IPs added each month, with an average lifetime of about 16 days

Teaching and Old Dog New Tricks

While TrickBot is a Trojan that has been around since 2016, it turns out that you *can* teach an old dog new tricks. While it started out as a credential-harvesting threat mostly focusing on e-banking, its plugin-based design has made it much more than just a threat focused on financial data theft. Security companies and researchers have previously analyzed a wide range of modules, proving that the Trojan is still under active development and undergoing constant "feature upgrades".

The flexibility allowed by this modular architecture has turned TrickBot into a very complex and sophisticated malware capable of a wide range of malicious activities, as long as there is a plugin for it.

From "add-ons" for stealing OpenSSH and OpenVPN sensitive data, to modules that perform SIM-swapping attacks to take control of a user's telephone number, and even disabling Windows built-in security mechanisms before downloading its main modules, TrickBot is a jack-of-all-trades. Another interesting aspect is that, while there are a handful of core modules, each new module is accompanied by a configuration file, potentially making each functionality fully independent.

TrickBot has been mostly distributed through spam campaigns but it was also seen in cahoots with other threats. Distributed by the Emotet spam-sending botnet to deliver Ryuk ransomware, TrickBot operators have extended its capabilities into one of the most advanced malware delivery vehicles out there.

This combo relied on Emotet for its huge spam campaign and effective social engineering, on TrickBot for its aggressive network spreading capabilities, and on the Ryuk ransomware for the final payload and direct monetization. The spam campaigns have focused on targeting organizations by going after enterprise assets.

New module: rdpScanDll

The new module was discovered on January 30, and its main functionality is to perform bruteforce operations on a list of targets.

The modus operandi is similar to that of other plugins. The TrickBot executable will download the plugin and its configuration file (from one of the available online C&Cs) containing a list of servers with whom the plugin will communicate to retrieve commands to be executed. TrickBot will load the plugin, executing the "start" and "control" exported functions, passing the configuration file as an argument for the last mention function.

This plugin shares the configuration file with another module, vncDll, but uses different URL endpoints to distinguish itself.

The communication with these new servers has a certain pattern. The structure of the URLs the plugin is using is as follows:

https://<C&C>/<tag>/<computerID>/<controlEndpoint>

Where:

- *C&C* is one of the command and control servers from the configuration file
- tag is the group tag used by the underlying TrickBot sample

- computerID is the computer ID used by the underlying TrickBot sample
- controlEndpoint is one of the following:
 - /*rdp/mode* used to determine what kind of attack the plugin should use
 - /*rdp/freq* used to determine how frequently to report different statuses back to the server
 - /rdp/domains a list of IP: Port pairs that will be attacked (the targets); note that when the port is missing, the plugin will use the canonical RDP port of 3389
 - /rdp/over a list of IP: Port pairs that will be attacked after the previous list (returned by /rdp/ domains) is exhausted
 - /rdp/dict a list of passwords to try in the bruteforce process
 - /rdp/names a list of usernames to try in the bruteforce process
 - /81 used to report different statuses back to the server (what IP: Port pairs are online or offline and what username - passwords have matched)

The plugin has three attack modes at its disposal: **check**, **trybrute** and **brute**.

Check Mode

The **check** mode should check for RDP connection on the list of targets (both */rdp/domains* and */rdp/over*). To do that, it first retrieves the frequency, then it retrieves and checks the list of targeted IPs from */rdp/domains*, and finally it retrieves and checks the list of targeted IPs from */rdp/over*. During testing, we found the plugin retrieves and checks the IP list from */rdp/over* repeatedly. If the plugin is deployed on a larger number of victims, these collective repeated checks could flood the C&C server with requests.

TryBute Mode

The **trybrute** mode will perform a bruteforce operation on the list of targeted IPs returned by */rdp/domains*, and later on the one returned by */rdp/over*, using the usernames from */rdp/names* and the passwords from */ rdp/dict*.

Brute Mode

The plugin looks like it's still in development, besides the inclusion in the executable of a set of functions that aren't called, the attack mode **brute** seems broken. The brute attack mode doesn't fetch the username list, causing the plugin to use null passwords and usernames to authenticate on the targets list. If a host is found online, the plugin reports to the C&C through a POST multipart request to the /81 endpoint with the list of online IPs. The same happens if the plugin finds the credentials to a certain target. The plugin also reports to the /81 endpoint on a regular basis, with information about its state. At the same time, it will report to the main TrickBot executable statistics about the state of the execution and, when it finds working credentials, the username and password it found for a particular target.

During the analysis of pScanDII module, we were able to retrieve several updates for the lists of targeted IPs (both / *rdp/domains* and */rdp/over*). At the time of writing, the lists contained 49 IP addresses (*/rdp/domains*) and 5,964 IP addresses (*/rdp/over*). Most of these targets are located in Unites States and Hong Kong. The geographical distribution of these lists is illustrated below.

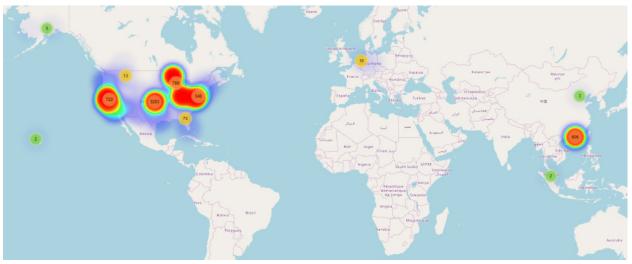


Fig. 1 - Geographical distribution of /rdp/over IP addresses

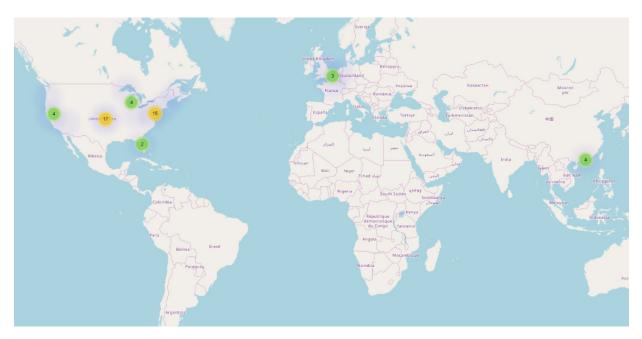


Fig. 2 - Geographical distribution of /rdp/domains IP addresses

When performing a screen on these targets, we found that they fall on different verticals, as observed in the chart below:

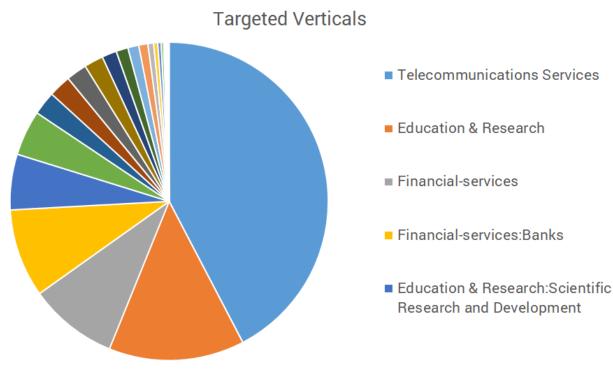


Fig. 3 - Most affected verticals

Modules overview

TrickBot has an embedded list of command and control servers and a list of "must-have" plugins. First, it contacts the servers to retrieve these plugins, as well as an updated list of command and control servers and an additional list of servers, used only for downloading purposes. After these initial actions, it awaits further instructions. One command is to start a certain plugin. If that plugin does not exist, it uses the list of download servers to retrieve it first, then it loads the plugin and executes the indicated exported function (from the command). As a persistence mechanism, some of the plugins are loaded automatically when TrickBot malware is started, without waiting for a command from the C&C servers.

During the last 6 months of close monitoring and gathering statistics about this threat, our systems were able to retrieve updates for several different active plugins, gathered around different functionalities, proving to have all the right tools to perform an end-to-end attack:

- Lateral Movement
 - WormDll/mWormDll/tWormDll a worm component responsible for spreading into the local network via SMB by exploiting through EternalBlue
 - · TabDII uses EternalRomance to spread into the network via SMB
 - ShareDII/mShareDII/tShareDLL remote service manager using stolen credentials to install remote services on other computers from the network
- Reconnaissance
 - · SystemInfo collects information about the affected system
 - NetworkDll performs network mapping

- · Psfin meant to identify POS-related terminals inside the compromised domain
- Collection
 - · ImportDII collects varying browser information such as cookies or browser configuration
 - Pwgrab steals credentials from various applications
 - aDll steals active directory credentials
- Setting Foothold
 - NewBCtestnDll performs reverse proxy and executes commands
 - · VncDII used by the attacker as RAT, giving the option to remotely view and control the victim's computer
- Exfiltration
 - · Mailsearcher searches for files with certain extensions (usually document files)
- Financial data theft
 - · InjectDII used to steal financial information through webinjects by monitoring various banking websites
- Credential Access
 - RdpscanDLL performs bruteforce attack on a certain list of targets (indicated by the attacker)

While monitoring the updates of malicious plugins, we observed that the most frequently updated ones were those performing lateral movement: 32.07% of them were wormDll, 31.44% were shareDll and 16.35% were tabDll. The rest of the plugins had fewer than 5% occurrences.

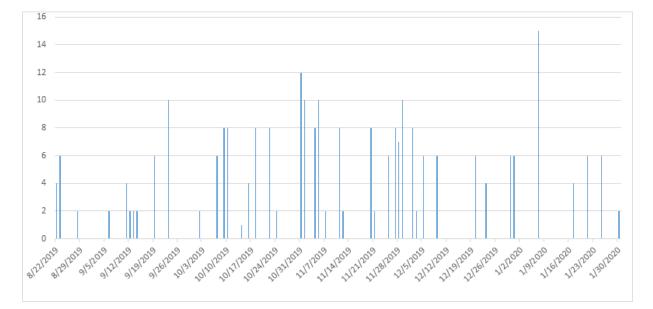


Fig. 4 - Timeline for plugin update

Some of these plugins can have configuration files, which serve varying purposes. If needed, they will be retrieved from the command and control servers. Some of those retrieved by our researchers are described below:

- dinj configuration file for injectDLL plugin, containing information about targeted financial institutions; the attack
 uses server-side injections
- *sinj* configuration file for injectDLL plugin, containing information about targeted financial institutions; the attack uses redirections (also known as web fake injections).
- dpost also used by the injectDLL module, containing a list of servers; the stolen financial information is sent to
 one of the servers from this list

В

- mailconf used by mailsearcher for exfiltration
- srv used by rdpScanDLL as a list of C&C servers
- vncconf used by vncDLL and rdpScanDll for as a list of C&C servers

C&C servers

Our monitoring systems focused on collecting new command and control servers, both from embedded lists inside the samples and by constantly checking for C&C updates. We were able to retrieve 3,460 IP addresses, divided into 2,926 command and control servers and 556 servers dedicated to downloading new plugins, and 22 IPs serving both roles. The dynamics of the infrastructure can be defined by a rough statistic of around 100 new IPs added each month with each IP having an average lifetime of about 16 days.

Illustrated below is the geographical distribution of these servers. As can be observed, the threat actor prefers infrastructure from Russia.



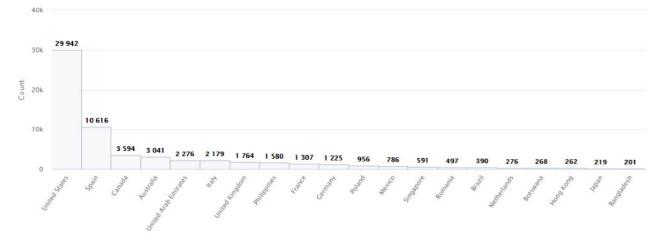
Fig. 5 - Geographical distribution of Command and Control servers



Fig. 6 - Geographical distribution of Servers used for download purposes

Victims

Since TrickBot is a mass attack threat, spreading mostly through spam e-mails, victims fall into multiple verticals and are spread all over the globe. Telemetry from our Network Attack Defense technology for the last month shows that most victims attempting to connect to a command and control server are based in the US, followed by Spain. This kind of distribution usually can be observed when massive spam campaigns are focused on particular geographical areas.





Conclusions

The new rdpScanDII module may be the latest in a long line of modules that have been used by the TrickBot Trojan, but it's one that stands out because of its use of a highly specific list of IP addresses. While the module seems to be under development, as one attack mode seems broken, newer versions of rdpScanDII will likely fix this and potentially add new ones.

The new module also offers a glimpse into how TrickBot operators act. Using an existing infrastructure of TrickBot victims, the new module suggests attackers may also be focusing on verticals other than financial, such as telecommunications services and education & research.

Indicators of Compromise

An up-to-date list of indicators of compromise is available to Bitdefender Advanced Threat Intelligence users. More information about the program is available at https://www.bitdefender.com/oem/advanced-threat-intelligence.html.

Plugin samples

NewBCtestnD1132

6e61106594e106fc2192fdf341b63732d7cc2d13ee50dbb07234de416b851905 042774b7335f33a0813862b366c5fc2e70768f63b4cb0b98d53523a9636482b4 99f2d1f09246f6903a72d1056b96782a0242f1862d38d51e083e453acf1cde67 0cbca659207cc738798475355307ac580a75e5d3ac366ae377e622bb718ac723

NewBCtestnD1164

de7273f2d4a9f34523e4bb51cb867f91aafecc1dfbce8df93299bd4038b1af69 cc9afe85292904747cac2ab4f13d9e02414ec561315f186b844b135a9cfa45aa 3c665472455558ea2ce7a7de637d53dd1868baaa6eff77538d31303424a86fdd 8f2ff42df687d6e2ed6df2c3c45092be7a07347b9819c5cd7589c64c3b4dee60

importD1132

cd79145f9eff2131d015fb729b32d79270a1690d2955b0945d6b8451bafebb99 5a5ed23fafe8038a44213cefab6fbd392ff672e27025e4185f94c68fe6590e91 4eb803eb95eb8b9533e957706e1861932036beb5eef019bf77aaeba7202fa303

importD1164

03e19745382c0f0a94a098a6d58630ba2af2b6bf65e21a230084e8cadcbef368 709a62ed92806ee68cd062966102354cae371d0f9f7a9cd17edf31e4c8dcb663 e557d2018fae0621065c0d93836d09848d84f92e8188f947b8c8a1fa436f5632

injectD1132

a58f21fd1cf462ce8b3259aff19e03709a416b872ada566e8f11afcba2f20aeb 5bc9740e7f5b26d0d5522e2f6eb612908ea298c8f83476b3c455106342579a5c

injectDll64

fd8fb7d97a9f5f00c0a7306baafb54667ba0d34bd2bbd253554c3a036a8c7b24 26dlecab7e74a7bd1ecc84ef047a4908cb22d2ef47da191c7163bc7749e035ff

mailsearcher32

a4f94ae7bd9ead9d4cb9f7510bd7af861767f1a1aa57e1c40c334e559b882cc7 79ff0c8a3338b7e97b3bd454373e163e8156ab8097229083eb1285940974f9d8

mailsearcher64

8e9623a5210e0e99e519f48abd5ff90601d8858d53613e0045c88b94113c560f c668899703e90877ea5498391b377ae58504768b050595266ea82434a82e68e5

mshareD1132

adb0a247879d65f56eb4d2409dcad6bf4feeb3cb9ee81278afba568c9bfcffd7 ac1199d506c66802d5bb10eb77de437fc29dd7b5d2798ab2aa7c1031725a0f67 5e3bff42eccdf5a3f06bf6fa3eb5a016c19f75a805208e16a25d92002f1760c7 2b8e4c4f89209a45a96b9a0975d290426c8481211ebb62d2cd43b8f0cec490a7 3f3de77ef281e8a2368519411970663da8dac57c58fe937bd7f9d9b7e01fd58f 4f8bf23b354a3ae6aa1dd39808d8abdbe1a1628478f75d74799fca442eae376a 6cd0d4666553fd7184895502d48c960294307d57be722ebb2188b004fc1a8066 a575cc45be5459d28b966b4e5fc03099ba929cb77a899834a96163ffde1dc4a5 f626b2a68e1307b407ad81707a42f165e4167be2f409dfa82c0ff98022d39da2 1d63030e9e9254bd2b6a358b4d0bf980a9adb4f9d57f1740adbd16d95452bc35 f6053b093374191c8f8fb2ab2cd474be0d9b843c13074f7956bf242d1f2ebc41

mshareD1164

814ebcc9099c4990cdf83ed7c1b58b1d2bf2f504d3cfe68d1e7ff5cff4f16580 37977d9b815cff6e0dd3520442e6c4a5e84e818ffaff15dc4c1a4f84e17eeb0 a6553de8d4fd0aa26aac62cf125406bd44058b2146b9ef984b9713467968b475 228e9ade65bb48307a04b41925d9119de10a59e0a9804a9fed90f1a8e9e1e823 77b23c2f76b57ab07b3d31d4ef920a2fa8172bd736efb16463d34270702a27fa 45e5fbff482f532a35acd5549088cb3196175881db633f21c9a5a66bc215ed3e c71c63aa51d1109bebb5252eb4e69180cd0393bbaba715bf416998a0d699069d 72ba7b2ab86a5d0325a6470c64c973e74ac60bb36c6783ea3a0972db3ae5e211 255cfbd4ba7a83cf0b992b086aec8ded98351ce7483f3a156fbcdd0eb0405603 3416b411b362bd1114975f0197f8d27a77f72d47fccc47acceeae71a8b4bd333

mwormD1132

7af8aa870398f4687cd4cadef4bc5aead9c36c54878e027d5d227e61bac7d06d 4a0968256093530e606d8ced6fbdc77da7b10170aad9a8e91cfb67e6bf92e37b d2bd6b842cbeb80f08403bf9fb694b47c7214d8634b3173ea8d87a4c1af8dedf 8429b23b05cc45f17da5f146039af9ff38b26f090e90337fc5125b9e9f98ebcb de22e8b47a5e172303a5d8928eb4a03dbb728eb1026941d13bfe1467f97fe170 05504a56f9137c1b65490c18a50c9c6550473abfcc89ed08ce61eb0160ad6a11 c0560cbd24c4862341c646705424ed58cd800c1c78f82cdce01c09d622331bf8 dead3e2f4b66b60898868128363b68ebacea030954fa8b45ff70cc0abaaaf6df 4a3fe44f60d7f82370e13c25d77f500ff0a45f21645dc189c0c27cf71fc30828 b43881e63ef433624f3d29b09f48f4057ef22e2ca6624baa1fdc41e55083a496

mwormDll64

2b0c29f925d3d806623bd880fc1b3e6bc54d01014a8187fec010cb441d627c41 700d92359c78800590469c0ab4f5ea4b9deb76de812820ac059f7937e7e529c6 80f7f8d43e02da5e346bb930d29befd96028004f6549bc4dcabb10aa0d6d31e6 1f4ab725bb2137c82f2c84e7979322245fe2ac57725fc3d7e625e0f4bd5d8aa6 6037572cb4074aebad9e6ef0257b87d64ca1b6403969defce3573fc2e5f63306 0468dca9810c84d7f01dc48f089d555594ddeaa691b213c993bc8372eca85abc 272d921f8f75b3ed63fe15d5c15b134a4a8c3e5af7b94b8e634aedba8deb258e

В

7e648ee08c0e23439cdd5e6734a1efec680c06fe7e1bc07ed158a4ac1f249b0c 7209d656d9b8b15135ef6e4e56fff3af530c10b6b6859282c4285cad412cd36b 0557632c74a86fc612d9f428425b19615a525a279d8aad1df025ce7d389fe373

networkD1132

c8c789296cc8219d27b32c78e595d3ad6ee1467d2f451f627ce96782a9ff0c5f e8112e2293775325e623f347623553514b7ac3111856e594c21870a327a702ab ec26875adfa3922e048f1b1406f9b2ded1c4dd77fbad342ef78d9a9f0c09e2cb

networkD1164

99b51e28c9e57f3aff2e5753298e676fc6bbec8bef2b23c299a75ccfdcbd9ab3 85357172baec996f8b27c13ba5e71f76f6897005773580c914e2d0ef0c8529cd 7b85b56eef3ab1c1bd2cba1a0e215e37c4e087d6d0d40142edee8821c3377fdc

psfin32

 $a \verb+ccb0a583c2a361599460880f2ab31de768bd95cd3a06a4948a52addc555ca2c$

psfin64

pwgrab32

f8a2bb30bea60dae8f7d15638350c79962669cc2a45912f0d52a4e0f209d0967 a46839052ed12db3687196dac249a651c7a58793552d191c83f35ce47d19abea 52f3d9a9e6a8e06e86acf5add134d3e77a80cf954584abd469e040879f80ec9a

pwgrab64

7c457d326b3fb97d3a48047d92e9a2a6968968cdbc4aa975539521a12f1952f9 9e5ed19e851e1decafa71a0cd24a16c4eb7cd2569f4d238726113ace04bcc5fe ca676483d55cbf63256fdf5828ada78d3fbb440aec391c03eef07744a31fbcfd

rdpscanDl132

f0638d630e847f421656de482b0503e468f34ea13e913ee89b30acafcc05940e

rdpscanD1164

b 85284564923 d 39 a a a 0 e 64 cc f 1 627 e 21 a 76188 d b ce f b a 1275 b b e 4 b d 3 d e e b 9430 b b c e f b a 1275 b b e 4 b d 3 d e e b 9430 b b c e f b a 1275 b b e 4 b d 3 d e e b 9430 b c e f b a 1275 b c e b a 1275 b c e b a 1275 b c e 4 b a 1275 b a 1275 b c e

shareD1132

0c3042cf12dc545125f58a057570e0519fb03ee02464c61f7502ca16a759fd89 643f4afcf9a5b1045cb0f9bdef6850546817db09671b05865670a02a9a59126d 555f281cee6970b19879d8f7856954b84497740ad7f2ec74588ec452104b10d8 873bdf9ccff49dbb8a03a800195112743eed8001ec54f47941c818a0d2cadf29 2d334c2ed20419331ded6d388befc5e882fbd6e6af0b85b7b2acba226fde6b89 22a79157bae384587f714c360613bb24f3970bd48d362c15eb1d4bf9c4a50fe5 38a203e6573683cf8a495ebab078ab9c0db90b34977e5414e901c4f22e140480 7e1a2443c20f7d142b6b5ae170b726d28e459fdb9ca033a0944eed9905c3fe8a 17af9ac2da4bd5a180f39ece942dd454eaca1135cb4b4f6aaa9955564ed61c76 783e8393343ef26a8dfd865660e15cfcad702979c4e5fc44487645de11ebed28

shareD1164

786719da4638be77328ad3fd84763d6180da94801e5e968f0a98d85f9e4b43a6

14929993acedf51302fdd15d774e98e43b859d1f7af865a33d6fd8970149d900 c94d962c1eb72b27334a8fe09be727b8d5afd964bba76862f7ff8c67bc56534c acabcb79f0ba5acc60572953e7d642aea4549026efb807d588b8240513f53917 a557d251f790cf9030b34d462079668f2475d20b135fc9c444edd41258d00a8c 2fa917796b7bf2167e3152eb368b8c804f077ce202607c90c9c9bd611fa6dd71 359881db691dc8ef48cef5f2a8042655c71ee707989a512c178bf097417cf545 3827028486903803610cfd769a65bcc34400ad5e0914ef9c148c24c9ff89c11b 358b682614fdff5b5c3ecf00a89e55ba693b029748a21b2454e54518b921fe96 049549d9db41999958fa33d12b781d6b104eae40fe77c9dae2f09ea70553a556

systeminfo32

76db54ae9f221072fd63c2909ad2a3f2c7cf161ae198b58096545f4df00c024f bc071fd542a7fa17791fa2f876bce4e2981d2ba6a4116f533685864469e915dc 19de921e3e862b5cf87dc5d378749e0752bad54bb6f432474668942bf7dce2e1

systeminfo64

55df055d4e9087e7692b439194300e90b286032928fbbb87508354ec6b71fc64 974dbc8132488c0022b4dd865b1607e8faa7dd6fccebd7112a3ae4492d1112ea

tabD1132

a559228b92b0377e281801f502ea65de1e2b3d42cfa24986578fb997d1d7989a ce3a6d8cbc4d22abc8154bf913508716c8c5ee5f8bc80e6cd876a59c2b747c60 55f65f4c56f409ec4161d366d9c858430f781cb8975207256ac208d11699859f 724a2789ef56847fe5ece5e2339bd51e62bbc1181663e494502442dd86325b75 deabceac416c95f7eb58eed2d1f5082124201637341249b806fa9cdddb2c794a b46178d93a007999aa0d3396dce329706bb52999cb76f67dbda4edd32eb52966 e6056f63663e6cdcf2958d6c244511a3808943ca81d3d53fc61cae6514bc6213 461c169f4d99096360b39839b563599d91f1ed537cc829fd43b3617fb7b41c0a 0d7aef995678ed51ac9349e3a6b22db024a79b00c9228ddf8abb88e87938cd1c 157c4de12d4f746dc075545cd1cb6c9dabcbaf6f15502abecb5a86fb5a6d4d28

tabD1164

fe828ffc5a6c93d63633ba41284483d3885ec706c63792a18caba9b7a0218074 db93d4abc97a956ad77286dbb48efae64cd02d2f366ab758ed34de6940c570d2 bb41b7c0a350eac9bd7c44b7d6077ca94dd1f97c63d774207b22ffa1db544261 48c6297838049e8f5244ea7cae3dd0a678328cf8016e9c9526dcfdb94b8b49be 997b8be5c594123ed6f4f491c3b0062ec68c44c441aabd74cde53b267c1c7a5c 3963649ebfabe8f6277190be4300ecdb68d4b497ac5f81f38231d3e6c862a0a8 43eef20ca805e1501a149185d27c1fcd160a766b14e6c1bf47ba77acc6b9038b 70aa53c9ac1ff49aa6e0252746a2acefe90b8d912f57a6fa3f60d1bd194971ae 1bec303a51433cde51b3de640d9b04bcbb9167f15bef25898b88a35bc42243ae cf543eb66a29c3b1d88e685cf7ed9f543e80367f4efa92d8a1f6789e96a249ce

tshareD1132

58f77b63494cce44ee6de4f72f9cec544f0aee0451e0b268cff10c97293b11bace0451bace0451e0b268cff10c97293b11bace0450ace0451bace0450ace04

Bitdefender Whitepaper

New TrickBot Module Bruteforces RDP Connections, Targets Select Telecommunication Services in US and Hong Kong

tshareD1164

afbec7 bec0 cd3 b29 f33 b92 ed541 f267 62 ad9 bb7 837 859 af6 ca13 b3 ed028 c19 f1 bar add b

twormD1132

264e279e0 da 3d 5820 cd d 0 3 c 39a 23 ee 562e 0 8932 ef 7e85e9 cb 8a 3e 70915 db 3ec carbon and a standard s

twormD1164

9c768d72568917461e5fdf1118da126af8a3cb01192f80b47fb3b8fc27ff2581

wormD1132

 $09ce3637f90db2f328902c8ce6add108351556f5f936cf50621a902e484a9d2e\\ 0c9bd21d85437ef7f3a024d512c70c631c3fbe74cc806d4b608c8aebf4e99526\\ 7c9043991b864a72bbf41fa55f594ecd3ee76cded430ebb9cc3a1c83b0330957\\ 588d77956fc66fec8ef8ca71c9166acb743671738bf29964bb29e1c714480e43\\ cd6950df48fc051f45652e85041b92aa9abd4ae8f78fde9d0cbc0a160b09f1ee\\ 2fdc97ec644d31e650ce21dfc8764c3dabb97297ee43749ab0b8bdf83bbf56dd\\ ecdffde2f22e75d6455289133f0802f29c430bb481819d91717bf3a403cd1f34\\ 42ed334fdd47c7632de55a0f1864c4b1ca909893c3b3f5ddc7dc66ba1e6af341\\ 59f9312174c5daed6b10d3b09d7bc72c50c40438b96935b3276f057584a1232b\\ c326e3e4b2cb82e0d1747c881cecbfde36def0e205d0928972e54cd3a00fab43\\$

wormDll64

f9b52b0c8fb832ee54d322c4d18b697360b2ae907e26151639235aaebbbba29b 1b9540f1c74e0f7fab2b2d60cafb3ab45e62256c64cbcd1125485bb94c9ea6b3 547f73eaf24fa661370d4058e85e0bd0cb8d301bb181be35ed9805d9b79a4d81 e103333d4c1e8cb5c7e1d66c0ec55d5ca9e92871939452400b8406182defed0c 869fcade7e5ed29819fa3ac21a9a3137cb5a92537e297a8dd44aeaf842e17374 f635e7e7d04064a66def364a469308cd4e490acfa2b841d425c8ad42a9100e8e 51acaa6487663bafa831f1823b7da54e5e02837bf405cddf76d73d7aa33ab326 c67547de94ff738e770e9708a6f364f0a084414db4e5a48ebc18362e007f9211 58c2bbf942d699e6f92702d3a05e500d9290b1fd49af7fd2acd5996121f8946e 58092c2f4ffa4996597a9602ec9a1125733efff3422d59604dab9886a3ab4072

TrickBot Samples

b49f9422344bc2c6ce84bc35912f67df81895bcf0c361acdb0a740260a3a6775 261ba3edfd9dda2b6c0fb7b00a80c7e2df20934ea3d85258ef244b78aa014ea1 aaf296dc72f8d2fc650684368d3c18bfdfb7ed00a58befa2c6dd1c9859be1420 d69612656c52e36f52b84607971a9c868a892ae5ae101d71e6b70d957a9b5022 49e3552bbe7c73284ad2387a85ddcd13c39efb8d21b16eefb42ac4a4ac05bfbf 3d99c88900c409cb3d9992462e0d60f8868383bc08fcd10b38db4fd2db38f7d4 73fa67e2370331c0371d8d1b7dc1b269c5e19c934d0e8ee0de32b393f706c045 bf96e2c4f38391ec0b3fda44675b190d6ae70c74bd91de2917bba662ae339785 New TrickBot Module Bruteforces RDP Connections, Targets Select Telecommunication Services in US and Hong Kong

10e271a213eff0f1f95cd1f97ebf62cff19a28195cf1f0eb0341a10bd195f561 2fae13dcd3782c5360de27d6c523092a1c497fa0a0103070ffd76a0197873277

Command and Controls servers

45.148.120.13:443 5.2.78.77:443 107.172.165.149:443 45.148.120.14:443 23.95.231.164:447 51.89.73.154:447 45.148.120.31:447 178.156.202.143:447 198.23.252.136:447 64.44.133.39:447 146.185.253.170:447

Why Bitdefender

Proudly Serving Our Customers

Bitdefender provides solutions and services for small business and medium enterprises, service providers and technology integrators. We take pride in the trust that enterprises such as Mentor, Honeywell, Yamaha, Speedway, Esurance or Safe Systems place in us.

Leader in Forrester's inaugural Wave™ for Cloud Workload Security

NSS Labs "Recommended" Rating in the NSS Labs AEP Group Test

SC Media Industry Innovator Award for Hypervisor Introspection, 2nd Year in a Row

Gartner® Representative Vendor of Cloud-Workload Protection Platforms

Dedicated To Our +20.000 Worldwide Partners

A channel-exclusive vendor, Bitdefender is proud to share success with tens of thousands of resellers and distributors worldwide.

CRN 5-Star Partner, 4th Year in a Row. Recognized on CRN's Security 100 List. CRN Cloud Partner, 2nd year in a Row

More MSP-integrated solutions than any other security vendor

3 Bitdefender Partner Programs - to enable all our partners – resellers, service providers and hybrid partners - to focus on selling Bitdefender solutions that match their own specializations

Trusted Security Authority Bitdefender is a proud technology alliance partner to major virtualization vendors, directly contributing to the development of secure ecosystems with VMware, Nutanix, Citrix, Linux Foundation, Microsoft, AWS, and Pivotal.

Through its leading forensics team, Bitdefender is also actively engaged in countering international cybercrime together with major law enforcement agencies such as FBI and Europol, in initiatives such as NoMoreRansom and TechAccord, as well as the takedown of black markets such as Hansa. Starting in 2019, Bitdefender is also a proudly appointed CVE Numbering Authority in MITRE Partnership.

RECOGNIZED BY LEADING ANALYSTS AND INDEPENDENT TESTING ORGANIZATIONS

TECHNOLOGY ALLIANCES

Bitdefender

Founded 2001, Romania Number of employees 1800+

Headquarters

Enterprise HQ – Santa Clara, CA, United States Technology HQ – Bucharest, Romania

WORLDWIDE OFFICES

USA & Canada: Ft. Lauderdale, FL | Santa Clara, CA | San Antonio, TX | Toronto, CA

Europe: Copenhagen, DENMARK | Paris, FRANCE | München, GERMANY | Milan, ITALY | Bucharest, Iasi, Cluj, Timisoara, ROMANIA | Barcelona, SPAIN | Dubai, UAE | London, UK | Hague, NETHERLANDS Australia: Sydney, Melbourne

UNDER THE SIGN OF THE WOLF

ŝ